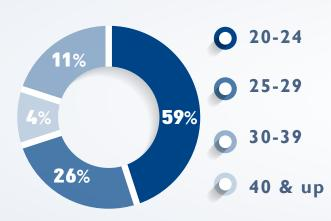
#### Incoming Class Profile 2017-18

Seton Hall Law School

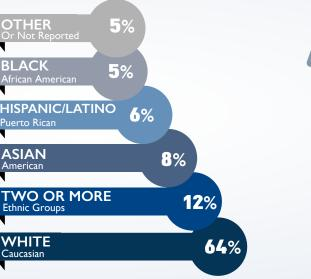


AGE



ETHNICITY

GENDER



**50%** Female **50%** Male

**19 STATES** Represented





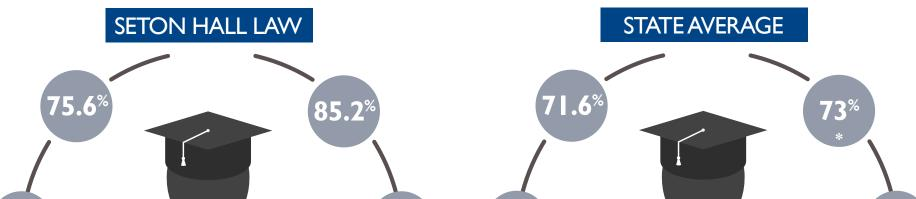
# 12% WITH ADVANCED DEGREES 105 UNDERGRADUATE COLLEGES/UNIVERSITIES REPRESENTED

**34%** DIRECTLY FROM COLLEGE

## **LSAT / GPA** ALL (Full-time Day + Part-time Weekend)

	ALL	Full-time	Part-time	
75%	158	I 5 8	I 5 8	LSAT
	3.69	3.71	3.61	GPA
median	156	156	156	LSAT
	3.43	3.44	3.28	GPA
25%	152	152	152	LSAT
	3.11	3.16	3.06	GPA

## **BAR PASS RATE**



NY





\*73% (All first-time takers) 83% (first-time takers, ABA graduates)

#### ANNUAL TUITION & FEES (2017-18)







88%

Incoming students who received scholarship funding

Scholarships range from 10K through full tuition